

T-1 3/4 (5mm) SOLID STATE LAMP

PRELIMINARY SPEC



ATTENTION OBSERVE PRECAUTIONS FOR HANDLING ELECTROSTATIC DISCHARGE SENSITIVE **DEVICES**

Part Number: WP7113PR51C/A

CYAN

Features

- •LOW POWER CONSUMPTION.
- ●POPULAR T-1 3/4 DIAMETER PACKAGE.
- •GENERAL PURPOSE LEADS.
- •RELIABLE AND RUGGED.
- •LONG LIFE SOLID STATE RELIABILITY.
- •AVAILABLE ON TAPE AND REEL.
- ●RoHS COMPLIANT.

Description

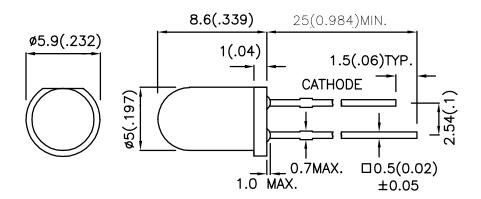
The source color devices are made with InGaN on SiC Light Emitting Diode.

Static electricity and surge damage the LEDS.

It is recommended to use a wrist band or anti-electrostatic glove when handling the LEDs.

All devices, equipment and machinery must be electrically grounded.

Package Dimensions



- 1. All dimensions are in millimeters (inches).
- 2. Tolerance is $\pm 0.25(0.01")$ unless otherwise noted. 3. Lead spacing is measured where the leads emerge from the package. 4. Specifications are subject to change without notice.

SPEC NO: DSAF8057 **REV NO: V.4** DATE: AUG/07/2006 **PAGE: 1 OF 4** APPROVED: J. Lu CHECKED: Allen Liu DRAWN: W.J.ZHU ERP:1101019001

Kingbright

Selection Guide

Part No.	Dice	Lens Type	lv (mo @ 20	,	Viewing Angle [1]
			Min.	Тур.	201/2
WP7113PR51C/A	CYAN (InGaN)	WATER CLEAR	900	2200	20°

- 1. 01/2 is the angle from optical centerline where the luminous intensity is 1/2 the optical centerline value. 2.Luminous Intensity / Luminous Flux: +/-15%.

Electrical / Optical Characteristics at Ta=25°C

Symbol	Parameter	Device	Тур.	Max.	Units	Test Conditions
VF [1]	Forward Voltage	Cyan	3.3	3.8	V	IF=20mA
lR	Reverse Current	Cyan		10	uA	VR = 5V
X [2]	Observation Consulington	Cyan	0.18			- IF=20mA
Y [2]	Chromaticity Coordinates		0.39			
С	Capacitance	Cyan	100		pF	VF=0V;f=1MHz

- Forward Voltage: +/-0.1V.
 Chromaticity Coordinates X, Y: +/-0.03.

Absolute Maximum Ratings at TA=25°C

Parameter	Cyan	Units	
Power dissipation	114	mW	
DC Forward Current	30	mA	
Reverse Voltage	5	V	
Operating/Storage Temperature	-40°C To +85°C		
Lead Solder Temperature [1]	260°C For 3 Seconds		
Lead Solder Temperature [2]	260°C For 5 Seconds		

Notes:

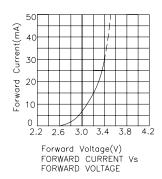
- 1. 2mm below package base.
- 2. 5mm below package base.

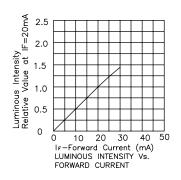
SPEC NO: DSAF8057 **REV NO: V.4** DATE: AUG/07/2006 PAGE: 2 OF 4 APPROVED: J. Lu **CHECKED: Allen Liu** DRAWN: W.J.ZHU ERP:1101019001

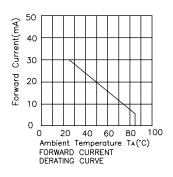
Kingbright

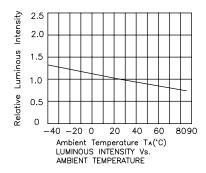
Cyan

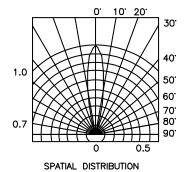
WP7113PR51C/A





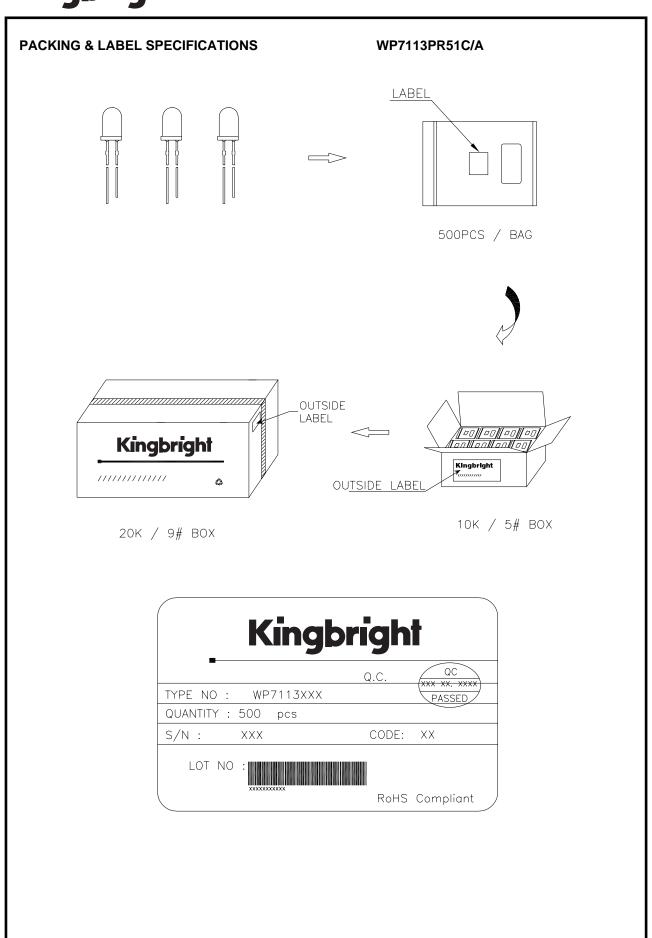






SPEC NO: DSAF8057 APPROVED: J. Lu REV NO: V.4 CHECKED: Allen Liu DATE: AUG/07/2006 DRAWN: W.J.ZHU PAGE: 3 OF 4 ERP:1101019001

Kingbright



SPEC NO: DSAF8057 APPROVED: J. Lu REV NO: V.4 CHECKED: Allen Liu DATE: AUG/07/2006 DRAWN: W.J.ZHU PAGE: 4 OF 4 ERP:1101019001